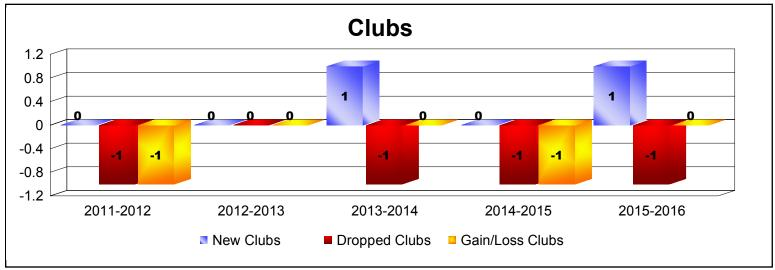
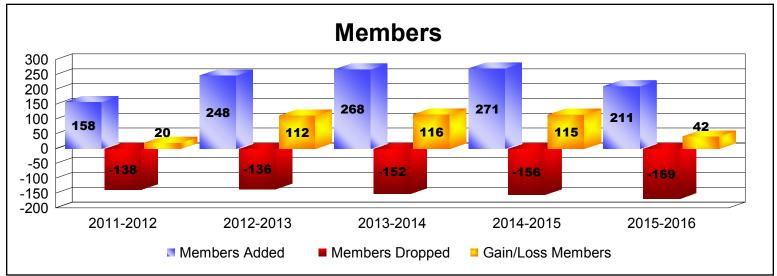
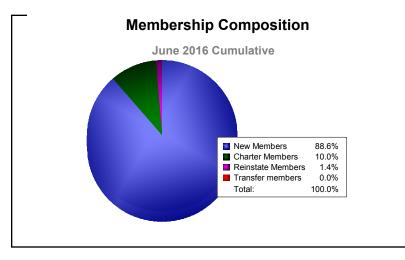
District 332 A

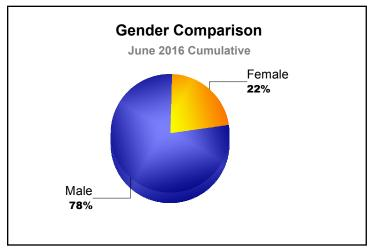
As of June 2016 Cumulative

Year	New Clubs	Dropped Clubs	Gain/ Loss Clubs	New Members	Charter Members	Reinstate Members	Transfer Members	Total Member Added	Total Members Dropped	Gain/ Loss Members
2011-2012	0	-1	-1	156	0	1	1	158	-138	20
2012-2013	0	0	0	247	0	0	1	248	-136	112
2013-2014	1	-1	0	236	24	6	2	268	-152	116
2014-2015	0	-1	-1	267	0	3	1	271	-156	115
2015-2016	1	-1	0	187	21	3	0	211	-169	42
Average	0	-1	0	219	9	3	1	231	-150	81









MBR0065 Page 1 of 1 9/15/2016 10:43:45AM